

NATIONAL AND KAPODISTRIAN UNIVERSITY OF ATHENS

SCHOOL OF SCIENCES

DEPARTMENT OF INFORMATICS AND TELECOMMUNICATIONS

POSTGRADUATE STUDIES PROGRAM

MASTER THESIS

Faster Scala Collections with Compile-Time Reflection

Georgios Kollias

Supervisor: Yannis Smaragdakis, Associate Professor NKUA

ATHENS

MAY 2013



ΕΘΝΙΚΟ ΚΑΙ ΚΑΠΟΔΙΣΤΡΙΑΚΟ ΠΑΝΕΠΙΣΤΗΜΙΟ ΑΘΗΝΩΝ

σχολή θετικών επιστήμων

ΤΜΗΜΑ ΠΛΗΡΟΦΟΡΙΚΗΣ ΚΑΙ ΤΗΛΕΠΙΚΟΙΝΩΝΙΩΝ

ΠΡΟΓΡΑΜΜΑ ΜΕΤΑΠΤΥΧΙΑΚΩΝ ΣΠΟΥΔΩΝ

ΔΙΠΛΩΜΑΤΙΚΗ ΕΡΓΑΣΙΑ

Γρήγορες Δομές Δεδομένων στη Γλώσσα Scala με Στατική Ανάκλαση

Γεώργιος Κόλλιας

Επιβλέπων: Γιάννης Σμαραγδάκης, Αναπληρωτής Καθηγητής ΕΚΠΑ

AOHNA

ΜΑΙΟΣ 2013

MASTER THESIS

Faster Scala Collections with Compile-Time Reflection

Georgios Kollias RN: M1049

SUPERVISOR:

Yannis Smaragdakis, Associate Professor NKUA

THESIS COMMITTEE:

Yannis Smaragdakis, Associate Professor NKUA Panos Rondogiannis, Associate Professor NKUA

ΔΙΠΛΩΜΑΤΙΚΗ ΕΡΓΑΣΙΑ

Γρήγορες Δομές Δεδομένων στη Γλώσσα Scala με Στατική Ανάκλαση

Γεώργιος Κόλλιας ΑΜ: Μ1049

ΕΠΙΒΛΕΠΩΝ:

Γιάννης Σμαραγδάκης, Αναπληρωτής Καθηγητής ΕΚΠΑ

ΕΞΕΤΑΣΤΙΚΗ ΕΠΙΤΡΟΠΗ:

Γιάννης Σμαραγδάκης, Αναπληρωτής Καθηγητής ΕΚΠΑ **Παναγιώτης Ροντογιάννης**, Αναπληρωτής Καθηγητής ΕΚΠΑ

Περίληψη

Περιγράφουμε την υλοποίηση συγκεκριμένων μεθόδων (map και foreach) των δομών δεδομένων στη βιβλιοθήκη της γλώσσας Scala, με χρήση λειτουργιών στατικής ανάκλασης. Ο σκοπός είναι η δημιουργία γρηγορότερων δομών μέσω ενσωμάτωσης και βελτιστοποίησης της λειτουργίας στο σημείο κλήσης. Η λειτουργικότητα αυτή περιλαμβάνεται στη βιβλιοθήκη της γλώσσας, έτσι ώστε ταχύτερες λειτουργίες μπορούν να χρησιμοποιηθούν σε όλους τους τύπους δομών της γλώσσας (π.χ. λίστες, πίνακες, κτλ.) χωρίς ανάγκη ορισμού νέων τύπων. Ο μηχανισμός μας έχει υλοποιηθεί κατέυθείαν στη βασική βιβλιοθήκη και το μεταγλωττιστή της γλώσσας. Τα αποτελέσματα είναι ενθαρρυντικά, με πειράματα να εμφανίζουν ταχύτητα βελτιωμένη κατά 40%.

ΘΕΜΑΤΙΚΗ ΠΕΡΙΟΧΗ: Στατικός Μεταπρογραμματισμός

ΛΕΞΕΙΣ ΚΛΕΙΔΙΑ: Scala, Μεταπρογραμματισμός, Μεταγλωττιστές, Δομές Δεδομένων, Μακροεντολές

Abstract

We describe the implementation of specific Scala collections operations (currently the map and foreach methods) using the Scala 2.10 compile-time reflection facilities. The primary motivation for this work is to create faster collections by inlining operations at the call site. The functionality is available at the standard Scala library level, so that our optimized operations can be used on all plain Scala collection types (e.g., List, Array, etc.) without the need of creating new specialized types. Our mechanism is implemented directly inside the Scala standard library and by modifying the default compiler. The results are encouraging since benchmarks show a 40% speedup.

SUBJECT AREA: Compile-Time Metaprogramming **KEYWORDS:** Scala, Metaprogramming, Compilers, Collections, Macros

Acknowledgements

I am grateful to my supervisor, Prof. Yannis Smaragdakis for giving me the chance to work on what i found interesting. His valuable insights and vast knowledge on the field of programming languages were crucial throughout the research for and writing of this thesis.

Of course, i would like to express my gratitude to EPFL PhD student Vlad Ureche whose expertise, guidance, and patience were decisive for this work. He has devoted a lot of hours to answer all of my questions, timely and consistently. I've learned a lot from him.

I would also like to thank all members of the PLAST group for their help, interest, and advice. Lastly, I am deeply indebted to my parents for their support.

Athens, May 29, 2013

Contents

1	Intr	oducti	on	12
2	Bac	kgroun	ıd	15
	2.1	Scala	Collections Overview	15
	2.2	Scala	Compile-Time Reflection Overview	17
3	Our	Appro	ach: ft-declosurify	20
	3.1	FT-DEC	CLOSURIFY Overview	20
	3.2	FT-DEC	CLOSURIFY Implementation Specifics	23
		3.2.1	macroMap/macroForeach definitions	23
		3.2.2	$Linking \verb macroMap/macroForeach definitions with implementations .$	24
		3.2.3	Transformation Method Interface	26
		3.2.4	Transformation Requirements	27
		3.2.5	Transformation Choice and Idiosyncrasies	28
		3.2.6	Array, scala.collection.mutable.ArraysOps and	
			<pre>scala.collection.mutable.IndexedSeq Transformation</pre>	29
		3.2.7	<pre>scala.collection.LinearSeq Transformation</pre>	31
		3.2.8	<pre>scala.collection.Traversable Transformation</pre>	32
4	Exp	erimen	ital Results	35
	4.1	Setup		35
	4.2	Evalu	ation	35
5	Rela	ated W	ork	39
6	Con	clusio	ns	40
Ac	erony	ms and	d Abbreviations	41
Re	eferei	nces		42

List of Figures

1.1	Example of naive map in Java	12
1.2	Example of generic map in Java	13
2.1	All scala.collection collections	16
3.1	<pre>scalac's internal representation of List(1, 2, 3).map(_ + 1)</pre>	20
3.2	Scala's default map implementation	21
3.3	Expanded List(1, 2, 3).macroMap(_ + 1)	22
3.4	Mutable indexed sequences transformation code	30
3.5	Expanded Array(1, 2, 3).macroMap(_ + 1)	31
3.6	Linear sequences transformation code	32
3.7	Expanded List (1, 2, 3).macroMap(_ + 1)	33
3.8	Traversable sequences transformation code	33
3.9	Expanded Set(1, 2, 3).macroMap(_ + 1)	34
4.1	Benchmarks of mutable indexed sequences representatives	36
4.2	List benchmark	37
4.3	Benchmarks of Traversable representatives	38

List of Tables

4.1	Collections Benchmarks and Speedups	 38

Preface

This report is my master thesis for the conclusion of my postgraduate studies at the Department of Informatics & Telecommunications, University of Athens. It was developed as a part of the MorphPL Project for the University of Athens, funded by an Aristeia award granted by GSRT and the EU, while conducting research with Prof. Yannis Smaragdakis on compile-time metaprogramming techniques.

This work was implemented directly in the default Scala compiler and, using the new Scala compile-time reflection capabilities, we were able to improve the performance of a few common Scala standard library collections operations.

Athens, May 29, 2013

Chapter 1

Introduction

This chapter will introduce our work and the problem it tries to attack. It is a real-world hard problem that affects the whole Java Virtual Machine (JVM) ecosystem.

Cliff Click describes the issue that has emerged the last few years in the JVM ecosystem in his blog post "Fixing The Inlining Problem" [4]:

"The Problem is simply this: new languages on the JVM (e.g., JRuby) and new programming paradigms (e.g., Fork Join) have exposed a weakness in the current crop of inlining heuristics. Inlining is not happening in a crucial point in hot code exposed by these languages, and the lack of inlining is hurting performance in a major way. AND the inlining isn't happening because The Problem is a hard one to solve; (i.e. it's not the case that we'll wave our wands and do a quick fix & rebuild HotSpot and the problem will go away). John Rose, Doug Lea and I all agree that it's a Major Problem facing JVMs with long and far reaching implications."

Let's see what *The Problem* is with a small example in a Java-like language. The Problem is getting the right amount of context in hot inner loops - which also contain a *megamorphic* virtual call in the loop and not much else. Megamorphic virtual method calls are these whose receiver can have many different runtime types. Figure 1.1 shows a naive implementation of a map method that applies a predetermined function to all the elements of a source array and assigns the result to a destination array. In this case we increment all source's elements by one.

```
1 // The function in the inner loop
2 long add1(long a) {return a + 1;}
3 // The iterator function
4 void map(long[] dst, long[] src) {
5 for(int i=0; i < dst.len; i++) // simple loop
6 dst[i] = add1(src[i]); // around a simple loop body
7 }</pre>
```

Figure 1.1: Example of naive map in Java

```
1 // A sample iterator function
2 void map( CallableOneArg fcnlarg, long[] dst, long[] src) {
3 for(int i=0; i < dst.len; i++)
4 dst[i] = fcnlarg.call(src[i]);
5 }</pre>
```

Figure 1.2: Example of generic map in Java

Inlining the function add1 is crucial to performance here. Without inlining the compiler does not know what the loop body does (because function calls can in general do anything), and with inlining it can understand the entire function completely - and then see it's a simple loop around a stream of array references. At this point the JIT can do range-check elimination, loop unrolling, and prefetching, among other optimizations.

The Problem is that there are multiple variations of add1 *and* the wrapping iterator gets complex. It's the product of these two parts getting complicated that makes The Problem. In this work, we are mostly interested in the first part, since the Scala collections iterators are not very big or complex.

More often than not, after implementing map, we would like to add more functions similar to add1. We might also want to add add2, mult3, filter and so on. What we really want is a way to pass in the function to apply on the basic data bits in the innermost loop of our iterator. In Java, we often do this with either a Callable or a Runnable. Figure 1.2's example uses Callable.

We need only one copy of our iterator, and we can apply nearly all kinds of one argument functions. Alas, that inner loop now contains a function call that needs inlining and there are dozens of different functions for fcnlarg.call. The JIT does not know which one to inline here, because all these different functions are called at different times. Typically then the JIT does not inline any of them, and instead opts for a virtual call. While the virtual call itself is not too bad, the lack of knowledge of what goes on inside the virtual call prevents all kinds of crucial optimizations: loop unrolling, range-check elimination, all kinds of prefetching and alias analyses.

One solution would be to make the inner function call a static (final) call, which then the JIT can inline. Of course, if we do that we need an iterator for the add1 version, one for the add2 version, and one for the mult3 version, so we need a lot of them. Also, we will need a new one for each new function we can think of; we cannot just name them all up front. So

we will end up with a lot of these iterators each with a custom call in the inner loop. All these iterators will start blowing out the instruction cache on our CPU, and besides it is a pain to maintain dozens of cloned possibly complex iterators.

Several of the Java ecosystem's prominent figures, like Cliff Click, John Rose, Doug Lea, have proposed solutions that range from pure obscure technical to pure educational ones, demonstrating possible *megamorphic inlining friendly* coding styles.

Scala, as most of the modern JVM languages, is no exception and it suffers from The Problem too and, actually, it affects its adoption negatively. At the end of 2011, an email from a YAMMER employee towards the CEO of TYPESAFE, the company backing the Scala ecosystem, about Scala shortcomings, leaked to the public [1]. Most technical issues were related with The Problem and, more specifically, with the Scala standard library collections' performance.

In the next chapters we will see where exactly the problem lies and how our project can help us alleviate it. We have named our project FT-DECLOSURIFY; the *ft* prefix stands for Scala compiler's FastTrack mechanism, as we will see in Chapter 3, and the *declosurify* suffix suggests that the implementation is based on Paul Phillips's original DECLOSURIFY project [16].

ft-declosurify defines two methods, macroMap and macroForeach, that can be used from all the Scala standard library collections. They offer the same functionality as their Scala standard library counterparts, map and foreach methods, but they are much faster because they suffer much less from The Problem. In most cases, macroMap/macroForeach can be considered as faster drop-in replacements of the default map/foreach methods.

Our solution tries to attack The Problem using Scala's new compile-time reflection subsystem. So, the next chapter will give us an overview of the Scala language, its standard library collections and its new compile-time reflection subsystem, in order to prepare us for Chapter 3 where we will explain our project's core functionality and implementation. Chapter 4 provides us with several benchmarks, showing promising performance speedups. Chapter 5 presents some similar work in the area. Finally, Chapter 6 summarizes this work and mentions its drawbacks.

Chapter 2

Background

Scala (which stands for "scalable language" [14]) is a relatively new statically typed programming language that tries to unify the object-oriented and functional programming paradigms into one coherent paradigm, recently called object-functional. Currently, its main implementation runs on the JVM and so its main goal is to provide a more general and uniform superset of Java. Since version 2.8, Scala has a rich collections library [14, Chapter 24] and since version 2.10, it has a completely new reflection subsystem [11].

2.1 Scala Collections Overview

The Scala library systematically distinguishes between mutable and immutable collections. A mutable collection can be updated or extended in place. This means one can change, add, or remove elements of a collection as a side effect. Immutable collections, by contrast, never change. We still have operations that simulate additions, removals, or updates, but these operations will in each case return a new collection and leave the old collection unchanged. We will see in the next chapter how this mutable-immutable separation affects our macro transformation plan.

All collection classes are found in the package scala.collection or one of its subpackages mutable, immutable, and generic. Most collection classes needed by client code exist in three variants, which are located in packages scala.collection, scala. collection.immutable, and scala.collection.mutable, respectively. Each variant has different characteristics with respect to mutability.

A collection in package scala.collection.immutable is guaranteed to be immutable for everyone. Such a collection will never change after it is created. A collection in package scala.collection.mutable is known to have some operations that change the collection in place.

A collection in package scala.collection can be either mutable or immutable. For instance, collection.IndexedSeq[T] is a superclass of both collection.immutable. IndexedSeq[T] and collection.mutable.IndexedSeq[T]. Generally, the root collections

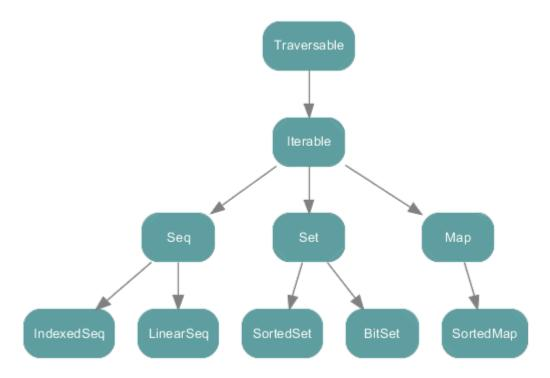


Figure 2.1: Basic collections in scala.collection

in package scala.collection define the same interface as the immutable collections, and the mutable collections in package scala.collection.mutable typically add some side-effecting modification operations to this immutable interface.

By default, Scala always picks immutable collections. For instance, if we just write Set without any prefix or without having imported Set from somewhere, we get an immutable set because these are the default bindings imported from the scala package. To get the mutable default version, we need to write explicitly collection.mutable.Set.

Figure 2.1 shows all collections in package scala.collection. These are all high-level abstract classes or traits, which generally have mutable as well as immutable implementations. 1

This work focuses mainly on Seq's subtree, since it's where we can get the most prominent speedups by exploiting the sequences' properties. A sequence is a kind of iterable that has a length method and whose elements have fixed index positions, starting from 0.

¹Figure courtesy of Matthias Doenitz

2.2 Scala Compile-Time Reflection Overview

Scala version 2.10, released in January 2013, introduced a new reflection subsystem adding both run time and compile metaprogramming capabilities. The new run-time reflection is much more general and feature complete compared to Java's reflection. Compile-time reflection is quite rare in mainstream statically typed programming languages and, currently, it can only be found in more exotic languages like Haskell [21] and Nemerle [22]. Compiletime reflection enabled the introduction of an experimental version of type-safe syntactic macros [3].

Syntactic macro systems work at the level of Abstract Syntax Trees (ASTs) and preserve the lexical structure of the original program. Macro systems that work at the level of lexical tokens, like the C preprocessor, cannot preserve the lexical structure reliably. The most widely used implementations of syntactic macro systems are found in Lisp-like languages such as Common Lisp, Scheme. These languages are especially suited for this style of macro due to their uniform, parenthesized syntax (known as S-expressions).

According to [3], compile-time metaprogramming is a valuable tool for enabling such programming techniques as:

- Language virtualization (overloading/overriding semantics of the original programming language to enable deep embedding of *Domain Specific Languages* (DSLs))
- Program reification (providing programs with means to inspect their own code)
- Self-optimization (self-application of domain-specific optimizations based on program reification)
- Algorithmic program construction (generation of code that is tedious to write with the abstractions supported by a programming language)

This work falls in categories three and four, since we use compile-time reflection to generate code programmatically for each macroMap/macroForeach method, specialized at the call-site for optimization reasons.

Scala's compile-time metaprogramming can be used through Scala's new macro system that allows programmers to write *macro defs*: functions that are transparently loaded by the compiler and executed during compilation.

Our project is implemented directly in the Scala compiler (scalac), so we can use most of the available compile-time metaprogramming capabilities directly, without using macro defs explicitly. In the next chapter we will see how we achieve it.

Compile-time reflection allows us to create new and/or manipulate existing ASTs during the compiler's typechecking phase. All the new or changed ASTs are re-typechecked, guaranteeing us type-safe transformations. scalac represents ASTs with objects of type scala.reflect.api.Tree or scala.reflect.api.Exprs, which is just a typed-wrapper of scala.reflect.api.Tree. Through the available compiler APIs, we can create, inspect or change the compiler's scala.reflect.api.Symbol and scala.reflect.api.Type objects that are related with these ASTs.

For example, we can create the AST of the Scala expression x < 10 manually, either with a macro or directly within scalac, with this code: Apply(Select(Ident(newTermName("x")), newTermName("\$less"), List(Literal(Constant(10)))). Apply, Select, Ident, Literal, Constant are AST objects themselves of scala.reflect.api.Tree type.

Obviously, the AST construction is cumbersome and error-prone. But most probably it is also wrong. If the AST was generated within an internal scalac method or within a macro, the returned AST will be inlined and type-checked at the method/macro call site. But this means that the identifier x will be type-checked at a point where it is most likely not visible, or in the worst case they might refer to something else. In the macro literature, this insensitivity to bindings is called non-hygienic[8, 22]. Scala's compile-time reflection solves the non-hygiene problem providing a built-in macro, called reify, that produces its tree one stage later.

The reify macro plays a crucial role in the compile-time metaprogramming. Its definition as a member of Context is:

```
def reify[T](expr : T): Expr[T] = macro . . .
```

Reify accepts a single parameter expr, which can be any well-typed Scala expression, and creates a tree that, when compiled and evaluated, will recreate the original tree expr. So reify is like time-travel: trees get re-constituted at a later stage. If reify is called from normal compiled code, its effect is that the AST passed to it will be recreated at run time. Consequently, if reify is called from a macro implementation or a method inside scalac, its effect is that the AST passed to it will be recreated at macro-expansion time (which corresponds to run time for macros). This gives a convenient way to create syntax trees from Scala code: pass the Scala code to reify, and the result will be a syntax tree that represents that very same code.

For example, reify(x < 10) will generate an Expr object representing the same AST we created manually before.

More importantly, reify packages the result expression tree with the types and values of all free references that occur in it. This means in effect that all free references in the result are already resolved, so that re-typechecking the tree is insensitive to its environment. All identifiers referred to from an expression passed to reify are bound at the definition site, and not re-bound at the call site. As a consequence, macros that generate trees only by means of passing expressions to reify are hygienic.

So, in a sense, Scala macros are self-cleaning. Their basic form is minimal and unhygienic, but that simple form is expressive enough to formulate a reify macro, which in turn can be used to make tree construction in macros concise and hygienic.

Another important compile-time metaprogramming operation is the *splicing*, which could be described as reify's inverse operation. Using Expr's splice method we can inject an existing AST inside a reify's body.

Reification and splicing operations are crucial to our implementation, as we will see in the next chapter.

Chapter 3

Our Approach: FT-DECLOSURIFY

This chapter presents the core of our work. Section 3.1 will give us a thorough overview of FT-DECLOSURIFY and section 3.2 will describe the major FT-DECLOSURIFY implementation details.

3.1 FT-DECLOSURIFY **Overview**

For understanding at a high-level what FT-DECLOSURIFY does let's see how an example expression List (1, 2, 3).map(_ + 1) is translated from both the scalac and the FT-DECLOSURIFY points of view. List (1, 2, 3).map(_ + 1) is a shortcut for List (1, 2, 3).map(x => x + 1), where x => x + 1 is an anonymous function -closure- that returns its argument incremented by one. Applying that function to the List (1, 2, 3) will result in a new list List (2, 3, 4). Since Scala code is translated into Java bytecode at the end and since Java doesn't support any notion of functions inherently, this anonymous function should be translated somehow in constructs that are supported by the Java bytecode. This trivial Scala expression List (1, 2, 3).map(_ + 1) is translated internally by scalac to Figure 3.1's code¹.

We can see that scalac converts the $_ + 1$ function into a block of code (piece of code between two braces), where a class, called \$anonfun here, is defined. That class extends

¹The code listing below as well as most of the following listings are slightly abbreviated for readability reasons

```
immutable.this.List.apply[Int](Array[Int]{1, 2, 3}).map[Int, List[Int]]({
        final class $anonfun extends scala.runtime.AbstractFunction1[Int,Int] with
2
           Serializable {
          def <init>(): anonymous class $anonfun = {
3
            $anonfun.super.<init>();
            ()
          };
6
          final def apply(x$1: Int): Int = x$1.+(1)
7
8
        }:
        (new $anonfun(): Int => Int)
9
      }, immutable.this.List.canBuildFrom[Int]())
```

Figure 3.1: scalac's internal representation of List(1, 2, 3).map(_ + 1)

```
def map[B, That](f: A => B)(implicit bf: CanBuildFrom[Repr, B, That]): That =
1
  {
2
       def builder = {
3
         val b = bf(repr)
4
         b.sizeHint (this)
5
        b
6
7
       }
      val b = builder
8
      for (x < - this) b += f(x)
9
      b.result
10
11 }
```

Figure 3.2: Scala's default map implementation

the AbstractFunction1[Int,Int] class, which is an abstract class that represents the functions that accept one integer argument and return another integer. Inside the class, an apply method is defined which is called whenever we apply a class object to one integer argument. The apply body returns its argument incremented by one, e.g., val a1 = new anonfun(); a1(5); returns 6. Just after the class definition, scalac creates a new object of this class and this is what is actually returned from that block of code. Eventually, the + 1 is substituted by an object of a subclass of a class representing the functions internally, which leads us to the conclusion that the scala source-level closures are translated to regular class objects.

In Figure 3.2 we can see the Scala standard library's map implementation. Here f is the function object scalac passed during the map call, i.e., the object resulted from new $\normalfun()$ call from Figure 3.1. f(x) invocation will expand to f.apply(x) and, therefore, it is a normal method call on object f. We can easily see how similar this map definition is with the one provided in Figure 1.2. They both suffer from The Problem. Here, f's runtime type will, usually, be different on each map call since the functions we pass are generally different. As we explained in Chapter 1, such calls are called megamorphic virtual calls and, currently, cannot be inlined efficiently by the JVM. So on each map we generally have the added overhead of a dynamic call to the passed function object. Even worse, the lack of knowledge of what goes on inside the virtual call prevents all kinds of crucial optimizations.

We can see how FT-DECLOSURIFY translates the respective piece of code, List (1, 2, 3). macroMap(_ + 1), in Figure 3.3. The only difference here is the use of macroMap instead of the plain map.

Here we use a scala.collection.mutable.Builder object to construct the target col-

```
{
1
    private def local1(x$1: Int): Int = x$1.+(1);
2
    private def builder1: scala.collection.mutable.Builder[Int,List[Int]] = {
3
      val b: scala.collection.mutable.Builder[Int,List[Int]] =
4
  immutable.this.List.canBuildFrom[Int].apply();
5
      b.sizeHint(immutable.this.List.apply[Int](1, 2, 3));
6
7
      b
    };
8
    val buf = builder1();
9
    var these = immutable.this.List.apply[Int](1, 2, 3);
10
    while(!these.isEmpty) {
11
      buf.+=(local1(these.head));
12
      these = these.tail
13
    };
14
    buf.result
15
  }
16
```

Figure 3.3: Expanded List (1, 2, 3).macroMap(_ + 1)

lection. The builder itself is created from the canBuildFrom object the compiler passed in implicitly, as we will explain more thoroughly in section 3.2. The builder creation and initialization takes place in the builder1 method. While we traverse the prefix, we apply the local1 function to all elements and we append (through method +=) them to the builder. When the traversal is over, we call the builder's result method which returns the full target collection we want (a List in this example).

In macroMap's transformation, we see that there is no explicit call to any map method. Instead, the list's traversal happens directly within a while loop where the local1 local free method is applied to all of the list's elements. The local1 method is called a free method since it's not directly attached to any class or object. During scalac's "flatten" phase, it will be lifted and become a method of the enclosing class with a new mangled name. That way local1's receiver runtime type will, likely, remain unchanged during a program's execution. Therefore, it's much easier for JVM to inline local1 and reason about further optimizations.

We can easily see that FT-DECLOSURIFY works well for cases where the closure is statically available at the call-site, like List (1, 2, 3).macroMap(x => x + 1), where it will be expanded to something like

```
1 {
2  def local1(x$1: Int): Int = x$1.+(1);
3  ...
4 }
```

according to the transformations above. This case doesn't solve The Problem at its core but, instead, it "sidesteps" it at a metalinguistic level, by eager compile-time inlining and by "breaking" and transforming the passed function object to a local method.

A more interesting case is when we have something like List (1, 2, 3).macroMap(myf), where we don't know much about the myf function except, let's say, its type is Int => Int. Then, macroMap will be expanded into something like:

```
1 {
2 def local1(x$1: Int): Int = myf.apply(x$1);
3 ...
4 }
```

Initially, it seems that we fall back to The Problem again, without having any advantage, since myf.apply seems to be a megamorphic virtual call again. But, in a program, all macroMap instances will be expanded at the call-site and their myf's runtime type will, usually, remain the same during each call and, theoretically, the type profiler can inline each myf.apply, which again alleviates The Problem. So, in both cases, we do achieve some wins against The Problem.

In summary, macroMap transformation takes advantage of:

- Knowing the static type of macroMap's receiver, because it can apply different transformations depending on the type.
- Knowing the static type of the macroMap's function, because it can transform it in a local method and, make it inlining friendly.
- Having a fixed built-in implementation, applying eager compile-time inlining.

3.2 FT-DECLOSURIFY Implementation Specifics

In this section, we will see the FT-DECLOSURIFY implementation in more detail.²

3.2.1 macroMap/macroForeach definitions

The macroForeach method, just like the standard foreach, is meant to traverse all elements of the collection, and apply the given operation, f, to each element. The invocation

²The full implementation source code is available at http://github.com/geo-kollias/scala/tree/ft-declosurify

of f is done for its side effect only; in fact any function result of f is discarded. Similarly, macroMap, just like the standard map, traverses all elements of the collection, and applies the given operation, f, to each element but, also, it always returns a collection whose type depends on f. We could see macroMap's functionality as a superset of macroForeach's functionality and that's true on the implementation side too. The same code handles both cases but, in the case of macroForeach, we ignore the result. For that reason and without any loss of generality we will be referring only to macroMap in the rest of the text.

macroMap is defined in standard library's scala.collection.TraversableLike trait, where the default map method is defined too. Its definition is an unusual one:

1	def	<pre>macroMap[B,</pre>	That](f0:	A =>	B) (implicit	bf:	CanBuildFrom[Repr,	Β,	That]):	That
		= ???								

Instead of a usual implementation on the right hand side, we see a ???. The ??? is an actual special Scala method which is used to throw NotImplementedError exceptions. Our macroMap implementation will be generated at compile-time, as we will explain in the next subsections, so no exception is raised.

The above signature is exactly the same as the map's one. Regarding the type parameters, A is the collection's element type and, therefore, f0's argument type, B is f0's return type, Repr is the underlying collection's type and That is the generated collection's type. Also, as we said, macroMap is a curried method. The first parameter list accepts the operation's function. The second list gets an implicit CanBuildFrom object. CanBuildFrom objects are builder factories which generate the appropriate scala.collection.generic.Builder objects depending on their type parameters. Generally, builders makes the creation of a new collection out of existing ones easier and more maintainable. For example, a CanBuildFrom[List[String], Int, Array[Int]] object will create a Builder[Int, Array[Int]] object which can create an Array of integers out of a List of strings. Since bf is implicit, it will usually be generated and passed by the compiler automatically.

3.2.2 Linking macroMap/macroForeach definitions with implementations

The upstream DECLOSURIFY project can be used as a library adding the -extension- methods macroMap and macroForeach on all Scala collections that implement the scala. collection.TraversableOnce trait and Arrays, through Scala's implicit conversions [15]. Since, ultimately, we would like to substitute the default map and foreach methods with the macroMap and macroForeach implementations respectively, we had to move the definitions of macroMap, macroForeach inside the Scala standard library. The Scala standard library doesn't have access to the new compile-time reflection capabilities since it doesn't depend on the scala-reflect and scala-compiler packages, so we cannot have macro definitions in it. As a solution, we used the scala compiler's *FastTrack* mechanism defined in the scala.tools.reflect.FastTrack trait.

FastTrack is a low level mechanism of scalac to invoke macro expansions for builtin macros and it is, also, the key machinery used by our implementation in order to register and invoke our transformations. One builtin macro that uses this mechanism is the reify function itself that we saw in the previous chapter. The FastTrack module uses a registry where one links methods' compiler Symbols with special handler methods. For example, whenever the compiler sees a Symbol representing an application of reify, it calls its respective FastTrack special handler which has access to the reify application's call-site context and all of its arguments' ASTs, through pattern matching. The call-site context object, generally, holds call-site information like the macro application's enclosing method, its enclosing class, its line in the file. The ASTs contain the internal representation of the macro application like List (1, 2, 3).macroMap (_ + 1) i.e., the receiver object, the macroMap method call and its function argument. Pattern matching happens upon these ASTs so, theoretically, we can choose to match successfully against List (1, 2, 3) .macroMap (_ + 1) but not against val r = List(1, 2, 3); r.macroMap(+ 1) depending on our needs. If the pattern matching is successful, its respective compiler handler will eventually generate the AST which replaces the macro application's AST at the call-site, completing that way the low-level macro expansion. In our case, whenever scalac finds a Symbol of an application of the scala.collection.TraversableLike's macroMap method, it triggers the expansion we will describe in the next subsection.

Regular Scala macros implementations can be generic in the sense that they can be customized with type parameters as any regular Scala method. On top of that, the Scala compiler allows us to "tag" each of these type parameters with special compiler-generated objects, of type (Weak)TypeTag [15], that store the type parameters' full types on each call and make them available at runtime. In short, it's Scala's solution against JVM's type erasure. This machinery is especially useful for macros, since we can inspect these TypeTag objects and generate the most suitable code for each occasion. Unfortunately, using the low level compiler's FastTrack mechanism doesn't permit us using this facility. Instead, we are forced to work directly with the compiler's internal type representations lowering the level of

abstraction we can work with.

FastTrack's special handler for the macroMap method, after doing some preprocessing on the pattern matched ASTs, will call the method that does the actual transformation and code generation.

3.2.3 Transformation Method Interface

Firstly, let's see the transformation method's signature and what arguments it obtains from the handler. This method is defined in scala.tools.reflect.declosurify.Declosurify object

Despite its name, mapInfix can generate ASTs for both macroMap and macroForeach. It's a curried method parameterized on the received function's input (A) and return (B) types. In the first parameter list, c0 is a context object as we described it in subsection 3.2.2, giving us access to the macro application's call-site information. The most important field of c0 is the *prefix* which represents the receiver collection object of the macroMap application. We will call it simply prefix from now on. In the second parameter list, f0 represents the function's AST which is going to be applied to the prefix. Its type, Expr, wraps an AST and an internal type tag (TypeTag) to provide access to the type of the tree. As we mentioned before, using Expr doesn't really help us working at that level of the compiler, since we cannot really exploit the (Weak)TypeTag's facilities. The next five arguments are:

- inElemTpe: the internal compiler type of prefix's elements
- outElemTpe: the internal compiler type of the elements of the collection our macroMap is going to return
- inCollTpe: the internal compiler type of the prefix
- outCollTpe: the internal compiler type of the collection our macroMap is going to return
- bfTree: the AST of the implicit scala.collection.generic.CanBuildFrom object that got inserted by the compiler at the macroMap call-site. This provides us with

an easy and accurate way to create the appropriate builder for the generated collection, taking full advantage of all the existing implicit CanBuildFrom objects that are declared in the standard library [12].

It's easy to observe that all of second parameter list types are prepended with the context object c0. This qualified notation realizes the notion of Scala's path-dependent types. For example, here we choose the Expr that is defined inside the c0 object. Generally, if we have two different objects c0 and c1 of the same type which include an inner type MyType, e.g., through type member or inner class, then c0.MyType is a different type from c1.MyType in Scala. The same holds for the c0.Types that follow.

3.2.4 Transformation Requirements

Now that we know what our transformation method can operate upon, we can examine the main points of the actual transformation. One of the first things FT-DECLOSURIFY checks is if the outCollTpe is Unit type. If it's Unit then it means the macro is applied only for its side-effects so it's a foreach call. Instead of relying on this heuristic, newer version of the Scala macros provide us with the exact name of the calling method.

After that, we check three conditions to ensure that a typical transformation can take place:

- the f0 AST is actually a function AST or a block whose last expression is a function, since, in Scala, the value of a block is the block's last expression.
- the f0 AST doesn't contain any return expressions.
- macro application is enclosed in a method. Currently, that limitation makes the transformation easier.

If any of the above points is not satisfied, then the mapInfix falls back to the default map/foreach implementation by generating an AST which calls the map/foreach method on the same prefix object:

```
1 def mkFallbackImpl: c.Tree = {
2  val name: TermName = if (isForeach) "foreach" else "map"
3  val pre = c.prefix.tree
4  val fallbacktree = Apply(Select(pre, name), f0.tree :: Nil)
5  fallbacktree
6 }
```

The next important step is the transformation of the passed closure AST into a local free method AST:

```
def functionToLocalMethod(fnTree: Function): DefDef = {
1
    val Function(fparams, fbody) = fnTree
2
    val frestpe = fbody.tpe
3
    val fsyms
              = fparams map (_.symbol)
    val vparams = for (vd @ ValDef(mods, name, tpt, _) <- fparams) yield ValDef(</pre>
5
       mods, name, TypeTree(vd.symbol.typeSignature.normalize), EmptyTree)
    val method = newLocalMethod(freshName("local"), vparams, frestpe)
6
               = DefDef(NoMods, freshName("local"), Nil, List(vparams), TypeTree(
    val tree
        frestpe), c.resetAllAttrs(fbody.duplicate))
8
    tree setSymbol method
9
    c.resetAllAttrs(tree)
10
    c.typeCheck(tree).asInstanceOf[DefDef]
12 }
```

For example, the passed closure $x \Rightarrow x + 1$ would be transformed to:

```
def local1(x$1: Int): Int = x$1.+(1);
```

A closure like $x \Rightarrow x + y$ where y is defined in the local scope would be transformed to something like:

```
def local1(x: Int): Int = x.+(TestMacroMapObject.this.y)
```

Also, a closure like {println("hi"); x => x + 1} would be transformed to:

1 println("hi");
2 def local1(x: Int): Int = x.+(1);

3.2.5 Transformation Choice and Idiosyncrasies

The transformation choice depends, primarily, upon the prefix's static type. Right now, there are three different transformation paths for different kinds of prefixes. We will check them in the following subsections, but all of them generate similar code with the original Scala map implementation, although they use more low-level constructs.

The reasons we need different implementations for different kinds of prefixes and target collections are:

• Each kind has different API, e.g., different supported methods.

• Different implementation logic is needed for each kind in order to produce faster code, by exploiting each kinds' specific characteristics since the same methods might take different time on different collections.

For example, trait Seq has two subtraits LinearSeq and IndexedSeq. These do not add any new operations, but each offers different performance characteristics: A linear sequence has efficient head and tail operations, whereas an indexed sequence has efficient apply, length, and (if mutable) update operations.

Also, we will see how important reifying and splicing operations are. The generated ASTs we splice inside the reify expression are constructed with one of these three ways depending on the occasion:

- we get them directly from the FastTrack's pattern matching.
- we get them by using the Symbol and Type APIs.
- we construct them manually.

Whatever AST is returned from the reify will eventually replace the macro application's AST in the first place.

Finally, we should also mention that in contrast to most of the other collections operations, a map operation can generate a collection that has the same type constructor as the prefix collection but possibly with a different element type, or even a entirely different collection type. As an example of the former case, if f is a function from String to Int, and xs is a List[String], then xs map f gives a List[Int]. Likewise, if ys is an Array[String], then ys map f gives a Array[Int]. As an example of the later case,

```
Map("a" -> 1, "b" -> 2) map { case (x, y) => y}
```

returns List (1, 2) of type scala.collection.immutable.Iterable[Int], which is different from the prefix's Map type. The upstream declosurify project could handle partially only the first case. FT-DECLOSURIFY can handle both of the cases successfully due to the introduction of the implicit CanBuildFrom object, making it a more general purpose transformation tool.

3.2.6 Array, scala.collection.mutable.ArraysOps and scala.collection.mutable.IndexedSeq Transformation

scala.Array and all collections that implement the scala.collection.mutable.ArrayOps

```
def mkMutIndexed[Prefix] (prefixTree: Tree): c.Tree = {
    val prefix = c.Expr[Prefix] (prefixTree)
2
               = c.Expr[Int]('xs dot 'length) // might be array or indexedseq
    val len
3
                = c.Expr[Unit](('buf dot 'update)('i, closure('xs('i))))
    val call
4
    def mkResult = c.Expr[Nothing] (if (isForeach) mkUnit else 'buf)
5
6
7
    val arrCons =
                      Apply(Select(New(TypeTree(outCollTpe)), nme.CONSTRUCTOR), List
        (('xs dot 'length).lhs))
    val builderVal = c.Expr[Prefix](arrCons)
8
9
    reify {
10
11
      closureDef.splice
      val xs = prefix.splice
12
      var buf = builderVal.splice
      var i = 0
14
      while (i < len.splice) {</pre>
15
        call.splice
16
        i += 1
17
      }
18
      mkResult.splice
19
    }.tree
20
 }
21
```

Figure 3.4: Mutable indexed sequences transformation code

and scala.collection.mutable.IndexedSeq traits, like scala.collection.mutable. ArraySeq, scala.collection.mutable.StringBuilder, scala.collection.mutable. ArrayBuffer, share the same transformation, since all of them are *mutable indexed sequences*. The transformation code is in Figure 3.4.

As an example, any macroMap applications on Arrays like:

```
Array(1, 2, 3).macroMap(_ + 1)
```

will expand to Figure 3.5's code.

Exactly the same transformation applies for all the other collections that fall into this category. The reasons we chose this transformation path for this category are:

- only this category's collections accept a length in the constructor
- the length method here takes constant time
- the element selection through xs.apply(i) takes constant time
- the update method is supported, since all collections of this category are mutable, and takes constant time

```
{
1
    def local1(x$1: Int): Int = x$1.+(1);
2
    val xs: Array[Int] = scala.this.Predef.intArrayOps(scala.Array.apply(1,
3
4 scala.this.Predef.wrapIntArray(Array[Int]{2, 3}))).repr();
    var buf: Array[Int] = new Array[Int](xs.length());
5
    var i: Int = 0;
6
    while(i.<(xs.length())) {</pre>
7
      buf.update(i, local1(xs.apply(i))); // buf(i) = (local1(r(i)));
8
      i = i.+(1)
9
    };
10
    buf
11
12 }
```

Figure 3.5: Expanded Array(1, 2, 3).macroMap(_ + 1)

Also, all of this category's collections can only be mutated through the update method (the assignment operator) on a specific index, with one exception, the scala.collection. mutable.ArrayBuffer. ArrayBuffer supports mutating methods for appending/removing elements which could affect the semantics of macroMap in case we mutate the underlying collection in the function we pass in macroMap. Our transformation seems to behave in the same way as the default map method. For example both

```
buf map {x \Rightarrow buf += x; x+1 }
```

and

```
buf macroMap { x \Rightarrow buf += x; x+1 }
```

return ArrayBuffer(2, 3, 4). So, we assume the macroMap keeps the same semantics on the ArrayBuffer as the original map method.

In the next chapter will see how much faster this version is compared to the default map on Arrays and ArraySeqs.

3.2.7 scala.collection.LinearSeq Transformation

This category includes scala.collection.{immutable.List, immutable.Stream, immutable.Queue, immutable.Stack, mutable.MutableList, mutable.MutableList, mutable.LinkedList, mutable.DoubleLinkedList}. All of these collections are *linear*. For example, in this category's transformation we couldn't use the apply (for indexing) or the length method because both of them take linear time, instead of constant. The transformation is in Figure 3.6.

```
def mkLinear(prefixTree: Tree): c.Tree = {
    val prefix = c.Expr[Lin[A]] (prefixTree)
2
    val call = mkCall('these dot 'head)
3
4
    reify {
5
      closureDef.splice
6
7
      builderDef.splice
      builderVal.splice
8
      var these = prefix.splice
9
      while (!these.isEmpty) {
10
        call.splice
11
         these = these.tail
12
      }
      mkResult.splice
14
    }.tree
15
16 }
```

Figure 3.6: Linear sequences transformation code

As an example, any macroMap applications on scala.collection.immutable.List like:

```
List(1, 2, 3).macroMap(_ + 1)
```

will be replaced from Figure's 3.7's code.

This category uses this transformation because:

- isEmpty takes constant time
- head takes constant time
- tail takes constant time

In the next chapter will see how much faster this version is compared to the default map on Lists.

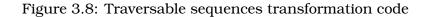
3.2.8 scala.collection.Traversable Transformation

This category includes all collections that don't fit in any of the previous categories. Roughly, it includes all kinds of Sets, Maps, Buffers and immutable.IndexedSeqs. Obviously, since it includes such a broad range of collections we are allowed to use only methods that are supported from all the collections, meaning that we cannot use the length, apply, head, tail methods of the previous transformations. The transformation is in Figure 3.8.

```
1 {
    private def local1(x$1: Int): Int = x$1.+(1);
2
    private def builder1: scala.collection.mutable.Builder[Int,List[Int]] = {
3
      val b: scala.collection.mutable.Builder[Int,List[Int]] =
4
  immutable.this.List.canBuildFrom[Int].apply();
5
      b.sizeHint(immutable.this.List.apply[Int](1, 2, 3));
6
      b
7
    };
8
    val buf = builder1();
9
    var these = immutable.this.List.apply[Int](1, 2, 3);
10
    while(!these.isEmpty) {
11
     buf.+=(local1(these.head));
12
     these = these.tail
13
    };
14
    buf.result
15
16 }
```

Figure 3.7: Expanded List(1, 2, 3).macroMap(_ + 1)

```
def mkTraversable(prefixTree: Tree): c.Tree = {
1
    val prefix = c.Expr[Traversable[A]] (prefixTree)
2
    val call = mkCall('it dot 'next)
3
4
    reify {
5
      closureDef.splice
6
      builderDef.splice
7
      builderVal.splice
8
      val it = prefix.splice.toIterator
9
      while (it.hasNext)
10
        call.splice
12
      mkResult.splice
    }.tree
14
  }
15
```



```
{
1
    private def local1(x$1: Int): Int = x$1.+(1);
2
    private def builder1:
3
4 scala.collection.mutable.Builder[Int,scala.collection.immutable.Set[Int]] = {
      val b:
5
6 scala.collection.mutable.Builder[Int,scala.collection.immutable.Set[Int]] =
  immutable.this.Set.canBuildFrom[Int].apply();
7
      b.sizeHint(r);
8
      b
9
10
    };
    val buf = builder1();
11
    val it = r.toIterator;
12
    while(it.hasNext) {
13
      buf.+=(local1(it.next));
14
    };
15
    buf.result
16
17
  }
```

Figure 3.9: Expanded Set (1, 2, 3).macroMap(_ + 1)

As an example, any macroMap applications on scala.collection.immutable.Set like:

```
Set(1, 2, 3).macroMap(_ + 1)
```

will expand to Figure 3.9's code.

Here, we use the tolterator method to generate a prefix's iterator object. All collections have an tolterator method since all of them implement the scala.collection. Iterable trait. Each collection implements it using its scala.collection.Traversable's foreach method, which is implemented according to each collection's special characteristics in order to be more efficient.

For the collections that implement the immutable.IndexedSeq trait, like Vector, we could have used a modified version of the mutable indexed sequences transformation where we would use a builder object to build the target collection, since we cannot mutate it in place. Interestingly, our experiments showed us that solution was slower than the current one.

Chapter 4

Experimental Results

In this chapter we will benchmark all the categories we explored in the previous chapter against their default Scala counterparts. We choose a few representative collections for each category in order to see how the different transformation strategies and the different collections characteristics affect the speedups.

4.1 Setup

We used the ScalaMeter [17] microbenchmarking and performance regression testing framework for the JVM platform. We use the same benchmark template for all the different categories. In short, each benchmark compares the macroMap's speed against map's speed on different sizes of the same collection applying the same closure, the successor function.

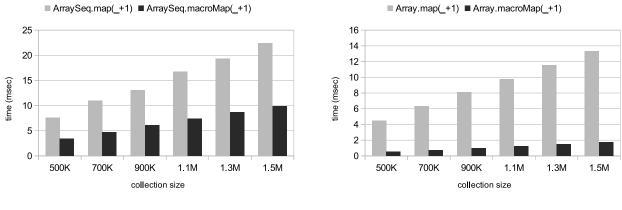
The benchmarks run on a Linux 64-bit machine with an Intel Core i7-2720QM 8-core CPU and 8GB RAM.

In order to make the benchmarking process more stable, reproducible and reliable we have tweaked the benchmark template with the following parameters:

- each measurement of map/macroMap on a specific collection size is run 25 times successively
- the 25 measurements are divided on 5 separate JVM instances
- every 2 measurements the current collection is re-instantiated
- every 2 measurements a full GC cycle is forced

4.2 Evaluation

In Figure 4.1 we see the benchmark results for scala.collection.mutable.ArraySeq and Array, as representatives of the mutable indexed sequences category, i.e., subtypes of



(a) mutable.ArraySeq benchmark

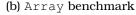


Figure 4.1: Benchmarks of mutable indexed sequences representatives

scala.collection.mutable.IndexedSeq and Array, where we achieve average speedups of 55% and 88%, respectively.

The speedup on Array is impressive and the highest one among all the other benchmarked collections. In this series of benchmarks, all collections hold integers and the supplied closure returns an integer too (the successor integer). The Scala language has only one integer type, scala.Int, which is similar to Java's boxed java.lang.Integer. scalac tries to use Java's respective primitive types under the hood, whenever possible, for optimization reasons. More specifically, after scalac's erasure phase, a scala.Int will become either a int or a java.lang.Integer. For example, in our benchmarks, the closure function will become a local method like:

```
def local1$1(x$1: int): int = x$1.+(1);
```

This method deals solely with Java's primitive integers under the hood. On the other hand, operations on ArraySeq, List and most of the collections except Array, deal with java.lang.Integer. So, for example, in an ArraySeq transformation the target collection is constructed like this:

```
buf.update(i, scala.Int.box(local1$1(scala.Int.unbox(xs.apply(i)))
```

while on Arrays we have:

```
buf.update(i, local1$1(xs.apply(i)))
```

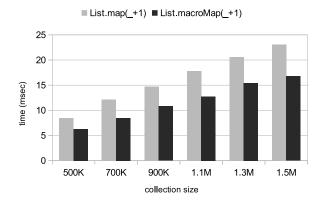


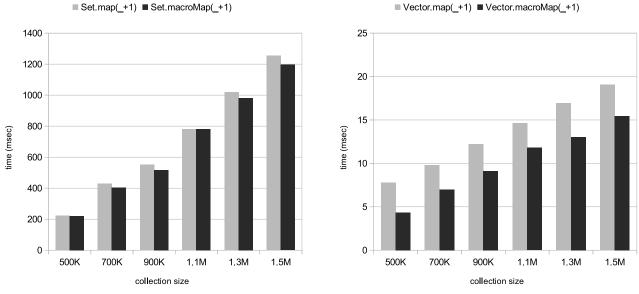
Figure 4.2: List benchmark

This is due the way Arrays are constructed. In particular, when we ask for an Array[scala.Int] in Scala, the compiler inspects it and creates an Array[int] automatically and, as a consequence, all of its methods operate upon primitive integers. We can see that avoiding the boxing/unboxing operations can give us a huge performance boost. For that reason, Scala already provides the @specialized annotation for creating specialized classes/collections and, more generally, specialization is a hot research topic in the Scala community [7, 24].

In Figure 4.2 we see the benchmark results for scala.collection.immutable.List, representative of the linear sequences category, i.e., subtypes of scala.collection. LinearSeq, where we achieve an average speedup of 28%.

In Figure 4.3, we see the benchmark results for scala.collection.immutable.Set and scala.collection.immutable.Vector, representatives of the general category of traversables, i.e., subtypes of Traversable, where we achieve average speedups of 5% and 25%, respectively.

Finally, Table 4.1 includes all benchmarks' exact times and their associated speedups.



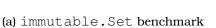




Figure 4.3:	Benchmarks of	Traversable	representatives
-------------	---------------	-------------	-----------------

					Collecti	on Sizes		
Transformation Category	Collection	Method	500K	700K	900K	1.1M	1.3M	1.5M
	ArraySeq	map	07.63	11.02	13.06	16.71	19.28	22.42
		macroMap	03.46	04.75	06.06	07.42	08.67	09.92
Mutable Indexed Seq.		speedup	54.65%	56.89%	53.59%	55.59%	55.03%	55.75%
Mutable muckeu Seq.	Array	map	04.46	06.30	08.08	09.79	11.55	13.34
		macroMap	00.56	00.71	00.96	01.21	01.47	01.74
		speedup	87.44%	88.73%	88.11%	87.64%	87.27%	86.95%
	List	map	08.49	12.17	14.76	17.83	20.58	23.08
Linear Seq.		macroMap	06.26	08.49	10.80	12.77	15.41	16.79
		speedup	26.27%	30.24%	26.83%	28.37%	25.12%	27.25%
	Set	map	225.10	428.75	552.36	783.19	1021.15	1256.04
		macroMap	221.50	404.77	517.20	780.34	980.57	1196.13
Traversable		speedup	01.60%	05.60%	06.37%	00.36%	03.40%	04.77%
maversable	Vector	map	07.80	09.82	12.20	14.64	16.93	19.06
		macroMap	04.35	06.97	09.13	11.80	13.05	15.43
		speedup	44.23%	29.02%	25.16%	19.39%	22.92%	19.05%

Table 4.1: Collections Benchmarks and Speedups

Chapter 5

Related Work

As discussed earlier, Scala's performance issue-s-, due to the semantic gap between highlevel abstractions and the runtime model of the JVM, are not new, so a lot of research is taking place in order to improve its performance. Dragos' PhD thesis [7] was dedicated to the Scala compiler's optimizations and specialization. More related to our work was [6], where he applied a series of more aggressive optimizations of higher-order functions in the scalac, through decompilation of library code combined with inlining, dead code elimination, and copy propagation.

More recently, and in parallel with the new Scala compile-time code generation facilities we saw in this work, a new dynamic code generation approach has emerged, called *Lightweight Modular Staging* (LMS) [18, 20]. This framework provides a library of core components for building high performance code generators and embedded compilers in Scala, enabling the creation of new DSLs/optimizations that improve the performance of Scala and its libraries [13, 2, 23, 19].

Another interesting technique for collections performance improvement, which has been applied to Haskell's reference compiler, the Glasgow Haskell Compiler (GHC), is *Stream Fusion* [5, 10]. It would be interesting to see how it applies in Scala's case too.

Chapter 6

Conclusions

By using the Scala 2.10 compile-time reflection APIs we were able to add the macroMap/macroForeach methods to the Scala standard library and make them about 40% faster than the default map/foreach methods, on average. That performance improvement is, in part, due to our choice to trade off the implicitly and programmatically duplicated code at the call site for the reduction of the megamorphic virtual calls, in this way alleviating one part of The Problem.

Even if the macroMap/macroForeach iterators aren't particularly big or complex, this trade off's code duplication can blow out the CPU's instruction cache in programs which use these methods heavily, negatively affecting performance. Also, applying these transformations statically and eagerly at compile-time leads us to a few more problems:

- We cannot override a collection's macroMap/macroForeach methods, in this way violating the Liskov's Substitution Principle [9].
- In code like Traversable[Int] tr = List(1,2,3); tr.macroMap(_+1), macroMap will expand according to tr's static type, so it won't expand to the most performant alternative.

We intend to continue improving our implementation and looking for new ways to improve Scala's performance in general.

Acronyms and Abbreviations

Abbreviation	Full Name
AST	Abstract Syntax Tree
JVM	Java Virtual Machine
LMS	Lightweight Modular Staging

References

- Alex Blewitt. Yammer Moving from Scala to Java. http://www.infoq.com/news/ 2011/11/yammer-scala, November 2011.
- [2] Kevin J Brown, Arvind K Sujeeth, Hyouk Joong Lee, Tiark Rompf, Hassan Chafi, Martin Odersky, and Kunle Olukotun. A heterogeneous parallel framework for domain-specific languages. In Parallel Architectures and Compilation Techniques (PACT), 2011 International Conference on, pages 89–100. IEEE, 2011.
- [3] Eugene Burmako and Martin Odersky. Scala Macros, a Technical Report. In *Third International Valentin Turchin Workshop on Metacomputation*, page 23, 2012.
- [4] Cliff Click. Fixing The Inlining "Problem". http://www.azulsystems.com/blog/ cliff/2011-04-04-fixing-the-inlining-problem, April 2011.
- [5] Duncan Coutts, Roman Leshchinskiy, and Don Stewart. Stream fusion: From lists to streams to nothing at all. In ACM SIGPLAN Notices, volume 42, pages 315–326. ACM, 2007.
- [6] Iulian Dragos. Optimizing Higher-Order Functions in Scala. In *Third International Workshop on Implementation Compilation Optimization of ObjectOriented Languages Programs and Systems*, volume 32, 2008.
- [7] Iulian Dragos. *Compiling Scala for performance*. PhD thesis, ÉCOLE POLYTECHNIQUE FÉDÉRALE DE LAUSANNE, 2010.
- [8] Eugene Kohlbecker, Daniel P Friedman, Matthias Felleisen, and Bruce Duba. Hygienic macro expansion. In Proceedings of the 1986 ACM conference on LISP and functional programming, pages 151–161. ACM, 1986.
- [9] Barbara H Liskov and Jeannette M Wing. A behavioral notion of subtyping. *ACM Transactions on Programming Languages and Systems (TOPLAS)*, 16(6):1811–1841, 1994.
- [10] Geoffrey Mainland, Roman Leshchinskiy, Simon Peyton Jones, and Simon Marlow.Haskell Beats C Using Generalized Stream Fusion. Under submission.
- [11] Heather Miller, Eugene Burmako, and Philipp Haller. Reflection. http://docs. scala-lang.org/overviews/reflection/overview.html.

- [12] Adriaan Moors. *Type Constructor Polymorphism for Scala: Theory and Practice*. PhD thesis, PhD thesis, Katholieke Universiteit Leuven, 2009.
- [13] Adriaan Moors, Tiark Rompf, Philipp Haller, and Martin Odersky. Scala-virtualized. In Proceedings of the ACM SIGPLAN 2012 workshop on Partial evaluation and program manipulation, pages 117–120. ACM, 2012.
- [14] Martin Odersky, Lex Spoon, and Bill Venners. Programming in Scala. Artima Press, 2nd edition, 2010.
- [15] Bruno C.d.S. Oliveira, Adriaan Moors, and Martin Odersky. Type classes as objects and implicits. SIGPLAN Not., 45(10):341–360, October 2010.
- [16] Paul Phillips. Declosurify. https://github.com/paulp/declosurify.
- [17] Aleksandar Prokopec. Scalameter. http://axel22.github.io/scalameter/.
- [18] Tiark Rompf and Martin Odersky. Lightweight modular staging: a pragmatic approach to runtime code generation and compiled DSLs. In ACM SIGPLAN Notices, volume 46, pages 127–136. ACM, 2010.
- [19] Tiark Rompf, Arvind K Sujeeth, Nada Amin, Kevin J Brown, Vojin Jovanovic, HyoukJoong Lee, Manohar Jonnalagedda, Kunle Olukotun, and Martin Odersky. Optimizing data structures in high-level programs: New directions for extensible compilers based on staging. In *Proceedings of the 40th annual ACM SIGPLAN-SIGACT symposium on Principles of programming languages*, pages 497–510. ACM, 2013.
- [20] Tiark Rompf, Arvind K Sujeeth, HyoukJoong Lee, Kevin J Brown, Hassan Chafi, Martin Odersky, and Kunle Olukotun. Building-blocks for performance oriented DSLs. *arXiv* preprint arXiv:1109.0778, 2011.
- [21] Tim Sheard and Simon Peyton Jones. Template meta-programming for Haskell. SIGPLAN Not., 37(12):60–75, December 2002.
- [22] Kamil Skalski. Syntax-extending and type-reflecting macros in an object-oriented language. Master's thesis, University of Wrocław, 2005.
- [23] Vlad Ureche, Tiark Rompf, Arvind Sujeeth, Hassan Chafi, and Martin Odersky. Stagedsac: A case study in performance-oriented dsl development. In *Proceedings of the ACM*

SIGPLAN 2012 workshop on Partial evaluation and program manipulation, pages 73–82. ACM, 2012.

[24] Vlad Ureche, Cristian Talau, and Martin Odersky. Miniboxing: Improving the Speed to Code Size Tradeoff in Parametric Polymorphism Translations. Under submission to OOPSLA 2013.